

E9W591-

| hase | number |
|------|----------|
| Dusc | Hallibei |

Finish Options Lens Options

1.To build a product code in our configurator select the specify button on the base model # product page

2. To build a manual product code on this datasheet choose from the options listed below in blue font and add the suffix to the base model #

GENERAL

| Series: Mini Corniche | |
|-------------------------|--|
| Brand: Platek | |
| Division: Exterior | |
| Mounting Type: Surface | |
| Mounting Location: Wall | |
| Subcategory: Wallwash | |

| Mounting Type: Surface |
|--|
| Mounting Location: Wall |
| Subcategory: Wallwash |
| PHYSICAL |
| Shape: Rectangle |
| Length (mm): 100 |
| Length (in): 3 15/16 |
| Width (mm): 32 |
| Width (in): 1 1/4 |
| Height (mm): 32 |
| Height (in): 1 1/4 |
| Extension (mm): 55 |
| Extension (in): 2 ³ / ₁₆ |
| Light Distribution: Adjustable / Direct |
| Weight (kg): 1.2 |
| Weight (lbs): 2.6 |
| Screws: A4 stainless steel |
| Diffuser: Clear tempered glass |
| Gasket: Gore-Tex valve to prevent condensation inside the fitting. |
| Fixture Finish: BLK / WHI / GRY / COR / ANT / BRZ |
| Fixture Material: Extruded Aluminum |
| ELECTRICAL |
| Lamp Type: LED |

| Fixture Material: Extruded Aluminum |
|---|
| ELECTRICAL |
| Lamp Type: LED |
| Total Output Wattage (W): 6 |
| Dimming: Bluetooth technology or DMX |
| Control Gear: DMX |
| Driver Included: No |
| Driver Location: Remote |
| Driver Type: Constant Current - Universal |
| Driver Class: Class 2 |
| Input Voltage (V): 120 - 277 |
| Constant Current (MA): 500 |
| LED |
| Number of LEDs: 4 |
| Color Temperature (°K): RGBW |
| CRI: >80 CRI |
| Lamp Life (hrs): 60000 |
| Special LEDs offerings: RGBW |
| |

OPTICAL

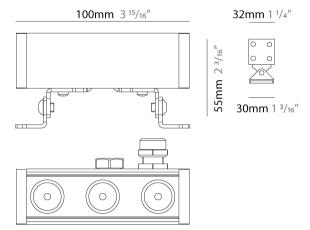
Optic°: 26 / 40 / ELL

RATINGS AND CERTIFICATIONS

| RATINGS AND CERTIFICATIONS |
|--|
| Certified By: Certified for North American Standards |
| IP rating: IP65 |
| IK Rating: IK07 |
| Bug Rating: B1 U0 G0 |

| PROJECT | |
|-----------|--|
| ТҮРЕ | |
| SPECIFIER | |
| YTITMAUÇ | |
| DATE | |



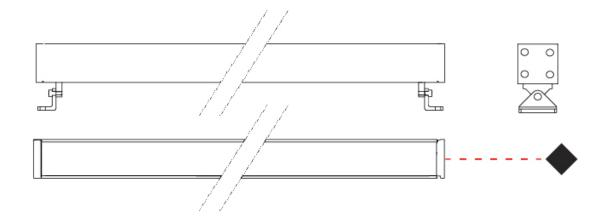






E9W591-

| ROJECT | |
|----------|--|
| /PE | |
| PECIFIER | |
| UANTITY | |
| ATE | |







E9W592-

base number

| Fi | nis | h |
|----|-----|-----|
| 0 | pti | ons |

| Lens |
|---------|
| Options |

1.To build a product code in our configurator select the specify button on the base model # product page

2. To build a manual product code on this datasheet choose from the options listed below in blue font and add the suffix to the base model #

GENERAL

| Series: Mini Corniche | |
|-------------------------|--|
| Brand: Platek | |
| Division: Exterior | |
| Mounting Type: Surface | |
| Mounting Location: Wall | |
| Subcategory: Wallwash | |

| Mounting Location: Wall |
|--|
| Subcategory: Wallwash |
| PHYSICAL |
| Shape: Rectangle |
| Length (mm): 300 |
| Length (in): 11 13/16 |
| Width (mm): 32 |
| Width (in): 1 ¹ / ₄ |
| Extension (mm): 55 |
| Extension (in): 2 ³ / ₁₆ |
| Light Distribution: Adjustable / Direct |
| Weight (kg): 1.2 |
| Weight (lbs): 2.6 |
| Screws: A4 stainless steel |
| Diffuser: Clear tempered glass |
| Gasket: Gore-Tex valve to prevent condensation inside the fitting. |
| Fixture Finish: BLK / WHI / GRY / COR / ANT / BRZ |
| Fixture Material: Extruded Aluminum |
| ELECTRICAL |
| |

| Fixture Material: Extruded Aluminum |
|---|
| ELECTRICAL |
| Lamp Type: LED |
| Total Output Wattage (W): 11.5 |
| Dimming: Bluetooth technology or DMX |
| Driver Included: No |
| Driver Location: Remote |
| Driver Type: Constant Current - Universal |
| Driver Class: Class 2 |
| Input Voltage (V): 120 - 277 |
| Constant Current (MA): 500 |
| LED |
| Number of LEDs: 8 |
| Color Temperature (°K): PGRW |

| Constant Current (MA): 500 | |
|------------------------------|--|
| LED | |
| Number of LEDs: 8 | |
| Color Temperature (°K): RGBW | |
| CRI: >80 CRI | |
| Lamp Life (hrs): 60000 | |
| Special LEDs offerings: RGBW | |
| | |

OPTICAL

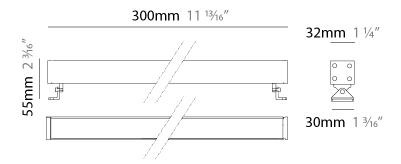
Optic°: 26 / 40 / ELL

RATINGS AND CERTIFICATIONS

| RATINGS AND CERTIFICATIONS | |
|--|--|
| Certified By: Certified for North American Standards | |
| IP rating: IP65 | |
| IK Rating: IK07 | |
| Bug Rating: B1 U0 G0 | |
| | |

| PROJECT | | | |
|-----------|---|--|--|
| TYPE | - | | |
| SPECIFIER | | | |
| QUANTITY | | | |
| DATE | | | |



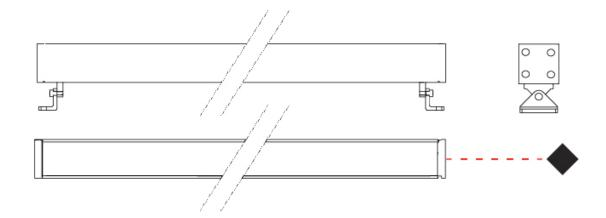






E9W592-

| PROJECT | | |
|-----------|--|--|
| TYPE | | |
| SPECIFIER | | |
| QUANTITY | | |
| DATE | | |







| | リヒヘつ |
|-----|-------|
| F9W | 15UZ_ |
| | |

base number

| Finish | |
|---------|--|
| Options | |

| Lens | |
|---------|--|
| Options | |

1.To build a product code in our configurator select the specify button on the base model # product page

2. To build a manual product code on this datasheet choose from the options listed below in blue font and add the suffix to the base model #

GENERAL

| Series: Mini Corniche | |
|-------------------------|--|
| Brand: Platek | |
| Division: Exterior | |
| Mounting Type: Surface | |
| Mounting Location: Wall | |
| Subcategory: Wallwash | |

| Mounting Type: Surface |
|--|
| Mounting Location: Wall |
| Subcategory: Wallwash |
| PHYSICAL |
| Shape: Rectangle |
| Length (mm): 600 |
| Length (in): 23 $\frac{5}{8}$ |
| Width (mm): 32 |
| Width (in): 1 ¹ / ₄ |
| Height (mm): 32 |
| Height (in): 1 ½ |
| Extension (mm): 55 |
| Extension (in): 2 ³ / ₁₆ |
| Light Distribution: Adjustable / Direct |
| Weight (kg): 1.8 |
| Weight (lbs): 4.0 |
| Screws: A4 stainless steel |
| Diffuser: Clear tempered glass |
| Gasket: Gore-Tex valve to prevent condensation inside the fitting. |
| Fixture Finish: BLK / WHI / GRY / COR / ANT / BRZ |
| Fixture Material: Extruded Aluminum |
| ELECTRICAL |

| ELECTRICAL |
|---|
| Lamp Type: LED |
| Total Output Wattage (W): 23 |
| Dimming: Bluetooth technology or DMX |
| Control Gear: DMX |
| Driver Included: No |
| Driver Location: Remote |
| Driver Type: Constant Current - Universal |
| Driver Class: Class 2 |
| Input Voltage (V): 120 - 277 |
| Constant Current (MA): 500 |
| LED |

| Driver Type: Constant Current - Universal |
|---|
| Driver Class: Class 2 |
| Input Voltage (V): 120 - 277 |
| Constant Current (MA): 500 |
| LED |
| Number of LEDs: 16 |
| Color Temperature (°K): RGBW |
| CRI: >80 CRI |
| Lamp Life (hrs): 60000 |
| Special LEDs offerings: RGBW |
| OPTICAL |
| Ontic ^o : 26 / 40 / FLI |

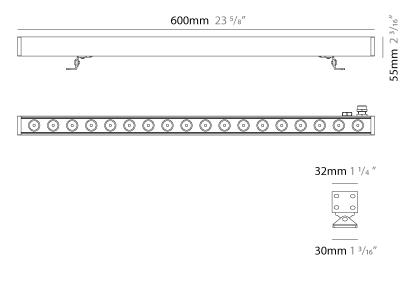
Optic°: 26 / 40 / ELL

| RATINGS | AND | CERTIFI | CATIONS |
|---------|-----|---------|---------|

| RATINGS AND CERTIFICATIONS | | | |
|--|--|--|--|
| Certified By: Certified for North American Standards | | | |
| IP rating: IP65 | | | |
| IK Rating: IK07 | | | |
| Bug Rating: B1 U0 G0 | | | |
| | | | |

| PROJECT | | |
|-----------|--|--|
| ГҮРЕ | | |
| SPECIFIER | | |
| QUANTITY | | |
| DATE | | |
| | | |



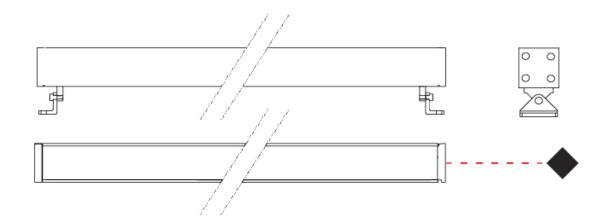






E9W593-

| PROJECT | |
|-----------|--|
| ТҮРЕ | |
| SPECIFIER | |
| QUANTITY | |
| DATE | |







E9W612-

base number

| Fi | nis | sh | |
|----|-----|-----|---|
| 0 | pti | ons | S |

| Lens |
|---------|
| Options |

1.To build a product code in our configurator select the specify button on the base model # product page

2. To build a manual product code on this datasheet choose from the options listed below in blue font and add the suffix to the base model #

GENERAL

| Series: Mini Corniche | |
|-------------------------|--|
| Brand: Platek | |
| Division: Exterior | |
| Mounting Type: Surface | |
| Mounting Location: Wall | |
| Subcategory: Wallwash | |

| Division: Exterior |
|--|
| Mounting Type: Surface |
| Mounting Location: Wall |
| Subcategory: Wallwash |
| PHYSICAL |
| Shape: Rectangle |
| Length (mm): 900 |
| Length (in): 35 1/16 |
| Width (mm): 32 |
| Width (in): 1 1/4 |
| Height (mm): 32 |
| Height (in): $1\frac{1}{4}$ |
| Extension (mm): 55 |
| Extension (in): 2 ³ / ₁₆ |
| Light Distribution: Adjustable / Direct |
| Weight (kg): 2.2 |
| Weight (lbs): 4.8 |
| Screws: A4 stainless steel |
| Diffuser: Clear tempered glass |
| Gasket: Gore-Tex valve to prevent condensation inside the fitting. |
| Fixture Finish: BLK / WHI / GRY / COR / ANT / BRZ |
| Fixture Material: Extruded Aluminum |
| ELECTRICAL |
| Lamp Type: LED |
| |

| ELECTRICAL |
|---|
| Lamp Type: LED |
| Total Output Wattage (W): 35 |
| Dimming: Bluetooth technology or DMX |
| Control Gear: DMX |
| Driver Included: No |
| Driver Location: Remote |
| Driver Type: Constant Current - Universal |
| Driver Class: Class 2 |
| Input Voltage (V): 120 - 277 |
| Constant Current (MA): 500 |
| LED |
| Number of LEDs: 24 |
| Color Temperature (°K): RGBW |
| |

| Color Temperature (°K): RGBW | |
|------------------------------|--|
| CRI: >80 CRI | |
| Lamp Life (hrs): 60000 | |
| Special LEDs offerings: RGBW | |

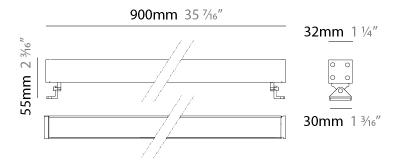
OPTICAL

Optic°: 26 / 40 / ELL

| RATINGS AND CERTIFICATIONS |
|--|
| Certified By: Certified for North American Standards |
| IP rating: IP65 |
| IK Rating: IK07 |
| Bug Rating: B1 U0 G0 |
| |

| PROJECT | | | |
|-----------|---|--|--|
| TYPE | - | | |
| SPECIFIER | | | |
| QUANTITY | | | |
| DATE | | | |



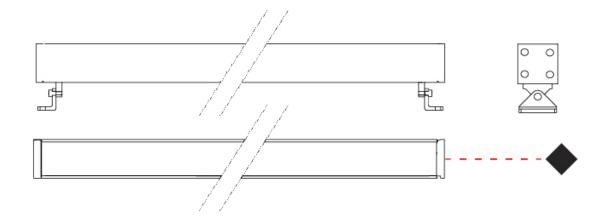






E9W612-

| ROJECT | |
|----------|---|
| YPE | _ |
| PECIFIER | _ |
| UANTITY | _ |
| ATE | _ |







| F | ٩I | N | 61 | 3- |
|---|----|----|----|----|
| Е | 71 | vv | O. | |

base number

| Finish |
|---------|
| Options |

| Lens |
|---------|
| Options |

1.To build a product code in our configurator select the specify button on the base model # product page

2. To build a manual product code on this datasheet choose from the options listed below in blue font and add the suffix to the base model #

GENERAL

| Series: Mini Corniche | |
|-------------------------|--|
| Brand: Platek | |
| Division: Exterior | |
| Mounting Type: Surface | |
| Mounting Location: Wall | |
| Subcategory: Wallwash | |

| Mounting Type: Surface |
|--|
| Mounting Location: Wall |
| Subcategory: Wallwash |
| PHYSICAL |
| Shape: Rectangle |
| Length (mm): 1200 |
| Length (in): 47 1/4 |
| Width (mm): 32 |
| Width (in): 1 1/4 |
| Height (mm): 32 |
| Height (in): 1 ½ |
| Extension (mm): 55 |
| Extension (in): 2 ³ / ₁₆ |
| Light Distribution: Adjustable / Direct |
| Weight (kg): 2.5 |
| Weight (lbs): 5.5 |
| Screws: A4 stainless steel |
| Diffuser: Clear tempered glass |
| Gasket: Gore-Tex valve to prevent condensation inside the fitting. |
| Fixture Finish: BLK / WHI / GRY / COR / ANT / BRZ |
| |

Fixture Material: Extruded Aluminum

| ELECTRICAL |
|---|
| Lamp Type: LED |
| Total Output Wattage (W): 46 |
| Dimming: Bluetooth technology or DMX |
| Control Gear: DMX |
| Driver Included: No |
| Driver Location: Remote |
| Driver Type: Constant Current - Universal |
| Driver Class: Class 2 |
| Input Voltage (V): 120 - 277 |
| Constant Current (MA): 500 |
| |

| Constant Current (MA): 500 |
|------------------------------|
| LED |
| Number of LEDs: 32 |
| Color Temperature (°K): RGBW |
| CRI: >80 CRI |
| Lamp Life (hrs): 60000 |
| Special LEDs offerings: RGBW |
| OPTICAL |

Optic°: 26 / 40 / ELL

| RATINGS | AND | CERTIFI | ICATIONS |
|---------|-----|---------|----------|

| RATINGS AND CERTIFICATIONS |
|--|
| Certified By: Certified for North American Standards |
| IP rating: IP65 |
| IK Rating: IK07 |
| Bug Rating: B1 U0 G0 |

| PROJECT | | |
|-----------|--|--|
| ТҮРЕ | | |
| SPECIFIER | | |
| QUANTITY | | |
| DATE | | |
| | | |


| 1200mm 47 ¹ / ₄ " | |
|---|---------------------------------------|
| <u></u> | |
| 000000000000000000000000000000000000000 | 0000000 |
| | 32mm 1 ¹ / ₄ " |
| | |
| | 30mm 1 ³ / ₁₆ " |





E9W613-

| PROJECT | |
|-----------|--|
| ТҮРЕ | |
| SPECIFIER | |
| QUANTITY | |
| DATE | |







MINI CORNICHE


| PROJECT | |
|-----------|--|
| TYPE | |
| SPECIFIER | |
| QUANTITY | |
| DATE | |

Fixture Finish













Digital: Not all screens are calibrated the same, and therefore, colors will appear differently between screens. **Physical:** When texture is involved, there will be variations in color, character and tone within a product series and between product families.





MINI CORNICHE

| PROJECT | | |
|-----------|--|--|
| TYPE | | |
| SPECIFIER | | |
| QUANTITY | | |
| DATE | | |

LEGEND

| | floor-mounted | ¥ | pivotable | * | special LED (upon request) RGB, RGBW, tunable, gold+, meat+, art+, fashion+ |
|--------------------|--|----------|--|--------------|--|
| Ť | wall and ceiling: recessed and surface mounted | <u>`</u> | rotating | | warm dim / natural dimming LED |
| | | V | | | 0 |
| 1 | ceiling-mounted and wall-mounted | Œ | illuminate tilted | 0 | rechargeable battery powered |
| \rightarrow | wall-mounted | Y | color of suspension cable | 71400 | fixture with natural vivid LED (upon request) |
| Y | omni-directional light distribution | ↓ | length of suspension cable | CRI | color rendering index |
| $\dot{\mathbf{A}}$ | direct light distribution | Δ | reflector degree selection | (°K) | color temperature |
| | direct/indirect light distribution | s s | super spot | LM | lumen (luminous flux) |
| Y | indirect light distribution | * | lens | ₩) | efficacy (lumens per watt) |
| | asymmetric light distribution | 8 | lens pack | UGR | Unified Glare Rating (UGR) range from 5-40 |
| X | aura light distribution | 0 | shine ring | * | marine grade (AISI 316 stainless steel) |
| R | round wall or ceiling cut-out | 0 | integrated shine ring with diffuser | 30 | walk on |
| \Box | square wall or ceiling cut-out | | free individual colors 01-29 | 9 | drive on |
| 4 | the supplied jig specifies the cutout dimensions | C | individual colors: 00 (free of charge), 01-25 (extra charge) | OSC | Dark Sky Compliance |
| d ** | minimum distance (meters) lamp - object | ♦ | luminaire part to be colored (F1) | Ġ | Americans with Disabilities Act (less than 4" off the wall located between 27"-84" from floor) |
| $\hat{\pm}$ | recessed depth | | luminaire part to be colored (F2) | | lamp protected against explosion |
| <u></u> | ceiling thickness in mm | | luminaire part to be colored (F3) | | blown glass using traditional methods by master glass blower |
| 1 | ceiling thickness selection | | luminaire part to be colored (F4) | ♦ ® | acoustic material |
| | dimmable DP (phase), DV (0-10V), DD (dali), DS (step-dim) | • | luminaire part to be colored (F5) | | protection class I, protection insulation |
| C.S. | included or excluded LED driver/transformer/ control gear | | color of 3-circuit adaptor | | protection class II, protection insulation |
| 8 | separately switchable | \odot | indirect diffuser | . @ | ETL Certified to UL and CSA Standards |
| • | sensor | 0 | direct diffuser | . (A) | UL Certified to UL and CSA Standards |
| | remote control | 0 | ball-proof (upon request) | (II) | CSA Certified to UL and CSA Standards |
| 9 | available upon request | 9 | accessory | \mathbf{Z} | Certified for North American Standards |

IP RATING

| IP20 | protected against ingress of solid bodies greater than 12.5mm (finger) |
|------|---|
| IP33 | protected against ingress of solid bodies greater than 2.5mm protected against sprays of water up to 60 degrees from the vertical (rain) |
| IP40 | protected against ingress of solid bodies greater than 1mm (wire) no protection against the ingress of moisture |
| IP43 | protected against ingress of solid bodies greater than 1mm (wire) protected against sprays of water up to 60 degrees from the vertical (rain) |
| IP44 | protected against ingress of solid bodies greater than 1mm (wire) protected against water splashed from all directions |
| IP54 | protected against limited ingress of dust (wet rooms/covered outdoor areas) protected against water splashed from all directions |
| IP65 | protected against ingress of dust protected against jets of water |
| IP66 | protected against ingress of dust protected against powerful jets of water or heavy seas |
| IP67 | protected against ingress of dust protected against immersion of water between 15cm - 1m for 30 minutes |
| IP68 | protected against ingress of dust protected against immersion of water under pressure for long periods |

IK RATING

above the surface)

| IK02 | protected against 0.2 joules impact (equivalent to 0.25kg mass dropped from 80mm above the surface) |
|-------------|---|
| ІКОЗ | protected against 0.35 joules impact (equivalent to 0.25kg mass dropped from 140mm above the surface) |
| IK04 | protected against 0.5 joules impact (equivalent to 0.25kg mass dropped from 200mm above the surface) |
| IK05 | protected against 0.7 joules impact (equivalent to 0.25kg mass dropped from 280mm above the surface) |
| 1K06 | protected against 1 joules impact (equivalent to 0.25kg mass dropped from 400mm above the surface) |
| IK07 | protected against 2 joules impact (equivalent to 0.5kg mass dropped from 400mm above the surface) $$ |
| IKOB | protected against 5 joules impact (equivalent to 1.7kg mass dropped from 300mm above the surface) |
| IK09 | protected against 10 joules impact (equivalent to 5.0kg mass dropped from 200mm above the surface) |

protected against 20 joules impact (equivalent to 5.0kg mass dropped from 400mm above the surface)

protected against 0.14 joules impact (equivalent to 0.25kg mass dropped from 56mm